

Data sheet early warning system CorroDec[®] for corrosion in concrete


The working principle:



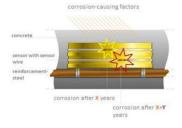
- Wire- and energy-free detection of corrosive events before reaching the reinforcement
- Principle of proxy corrosion: rusting through of a sensor wire above the reinforcement
- Detection of a rusted-through sensor wire
- Clear statement whether corrosion is present
- Concrete temperature measurement
- Data readout possible over the entire useful life of the object (>50 years)

Basic construction:

- Circumferential sensor wire
- 2 wire- / sensor-levels / redundant system
- Standard housing diameter: 95 mm
- Standard housing height: 26 mm
- Fastening of the sensor to the reinforcement by standard wire integrated on the sensor housing







Corrosion sensor

Retrofit

Operating principle

Modification

• Antenna extension up to 25m possible. Measuring unit and readout unit can be up to 25m apart. Both are connected with one cable. The cable does not leave the concrete.









Framework conditions:

- Min. concrete cover from top edge of sensor housing 15mm with concrete grade C35/45
- Mounting parallel to the surface (vertical or horizontal)
- Installation depth according to the reading range of the readers 10 30 cm, depending on the interference
- Influencing the reading range:

Steel reinforcement (connection with standard wire)	Low influence
Steel reinforcement (connection welded)	High influence
Operation under water	Medium influence
Operation under metal coated waterproofing	No communication
Operation next to another RFID reader device	Very high influence
Installation in concrete	No influence
Covering the concrete with bitumen / pavement	No influence

Tolerances / measuring ranges:

•	Working temperature:	-15 to + 55 degrees Celsius
•	Measuring range:	-25 to + 55 degrees Celsius 50Ohm to 20 KOhm
•	Type of measurement:	Resistance measurement sensor wire

• Data verification: Internal function test with data transmission







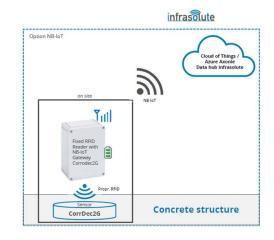
Data readout

Variant 1 – Online reading

- Data transmission via gateway
- Gateway is mounted to the concrete from the outside
- Data transmission via Narrowband (NB-IoT)
- Narrowband radio standard is characterized by high building penetration, low costs and low energy consumption.
- One gateway can read up to four sensors
- Data transfer to a cloud
- 24/7 Online monitoring
- Proactive alerting when defined thresholds are exceeded threshold values

Variant 2 – IoT handheld reader with online data transmission

- Readout with an IoT handheld reader on site
- Transfer of data after readout to the online dashboard
- Calibration of the measured values in the online dashboard
- Optional integration of the measured values into an existing monitoring system







Applications

All forms of concrete infrastructure including:









www.infrasolute.com